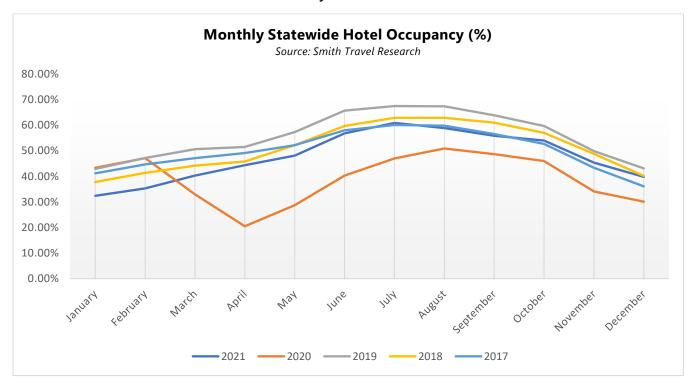
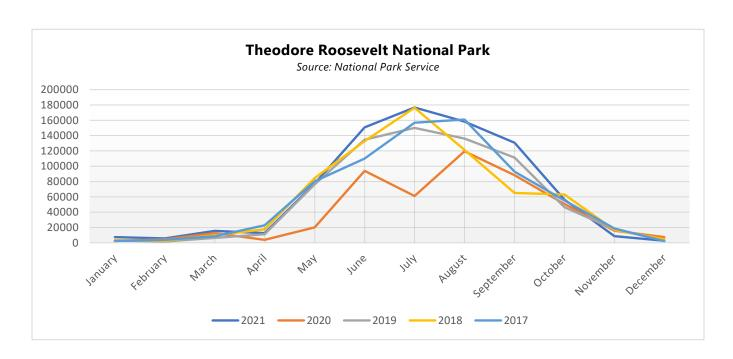
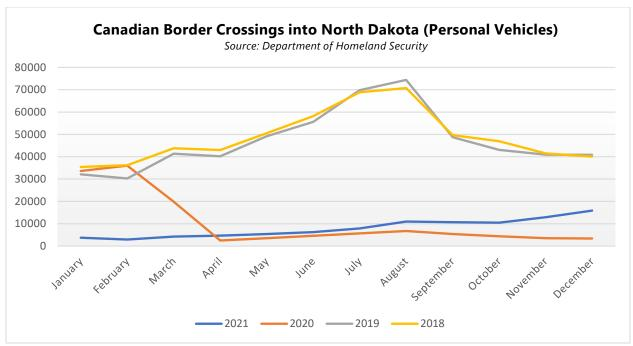
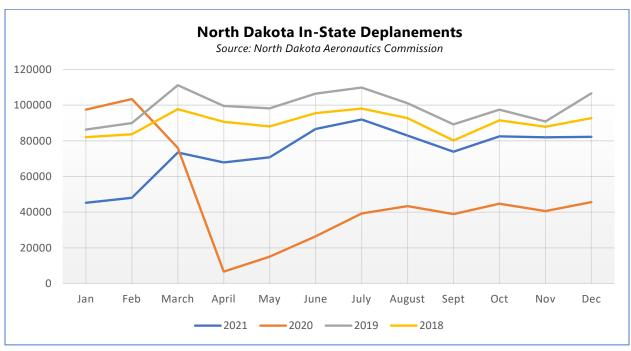
North Dakota Industry Dashboard - Q4 2021

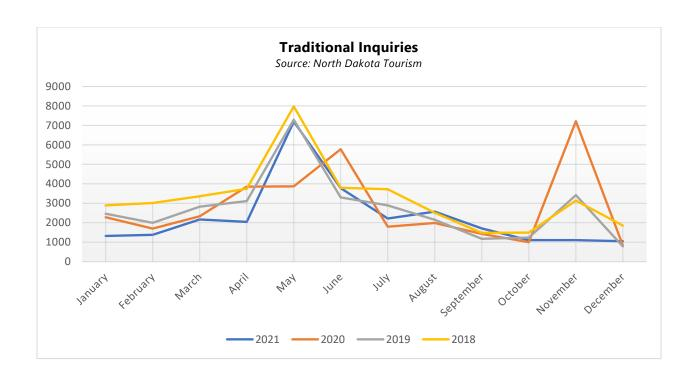


	December 2021			December 2021 Year-to-Date		
	Occ %	ADR	RevPAR	Occ%	ADR	RevPAR
United States	53.3%	\$135.28	\$72.15	57.6%	\$121.67	\$71.87
West North Central Region	43.4%	\$95.05	\$41.23	51.1%	\$97.00	\$49.57
North Dakota	39.8%	\$81.42	\$32.43	47.7%	\$81.85	\$39.00









Visits to ND Tourism.com

Source: Google Analytics

